



Retirement Strategic Agenda



Contents

Government Employees



Pension Recipient



Note: Pension recipient refers to the pensioner and pension derivative recipient



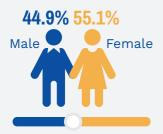
Retirement readiness and aspirations of

GOVERNMENT EMPLOYEES

RESPONDENTS

PROFILING

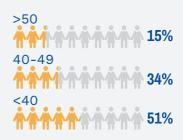
GENDER



MARITAL STATUS



AGE (YEARS)



RELIGION



91.6%



Hinduism



Christianity 4.3%

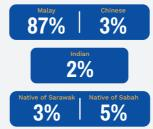


Others **0.3%**



Buddhism 1.8%

RACE



EDUCATION

University	59%
College	16%
Secondary	24%
Primary 🛉 🕴	1%

DISTRIBUTION OF EMPLOYMENT CATEGORIES



WORKING EXPERIENCE



AVERAGE HOUSEHOLDS

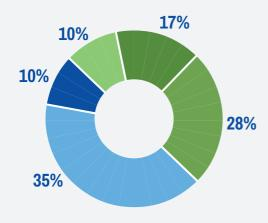
Average household size



4.5 members

RETIREMENT PLANNING

PERCEIVED INCOME ADEQUACY OF THE RESPONDENTS



Not adequate

Adequate for basic needs
Adequate for most things
but not all

Adequate for all things needed

Adequate for all things needed and enough to save

- Only 10% has adequate for all things needed and enough to save.
- 17% responded they do not have adequate income.

SAVING BEHAVIOURS

Monthly retirement savings



19% Yes on regular basis

54% Yes but not consistently


27% No no savings

RETIREMENT PLANNING

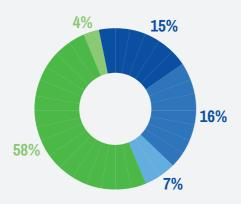
CHALLENGES FOR RETIREMENT SAVINGS



Has experience in utilising the online retirement calculator?



RETIREMENT PLANNING



I have a plan but not written

I have written my plan

I'm not sure

I have no plans

I don't need to make plans because I'll get my pension & benefits when I retire

MOST ENVISIONED RETIREMENT LIFESTYLE



RETIREMENT PLANNING

PREFERRED PREPARATION TO FULFILL THE ENVISIONED RETIREMENT LIFESTYLE

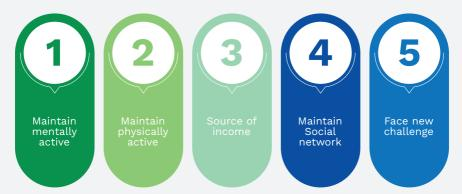






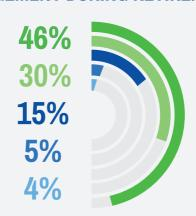


PREFERRED REASON TO WORK DURING RETIREMENT



PREFERRED WORKING ARRANGEMENT DURING RETIREMENT





RETIREMENT ASPIRATION

MOST PREFERRED INITIATIVES







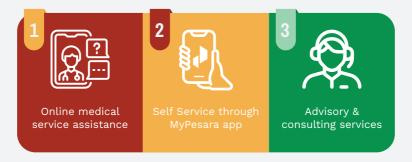
MOST PREFERRED FACILITIES



Options 'co-payment' facility at private panel clinics Discount on transportation facilities

(including air/e-hailing/ private transportation) Holiday accommodation discounts

MOST PREFERRED SERVICES



Future pensioners look forward to participate in **retirement preparation module** and to have **options for a co-payment facility** at private clinics and **online medical service assistance.**

FINANCIAL, HEALTH & PSYCHOLOGICAL PRACTICES



Financial Practices	©	
I bought fixed assets (house/building/land) for retirement	88%	12%
I bought stock, funds or bonds for long-term investment for retirement	40%	60%
I invested in a Private Retirement Scheme for long-term investment for retirement	21%	79%
I bought life insurance or Takaful	65%	35%
I bought personal accident insurance	64%	36%

Health Practices	©	
I bought medical insurance	62%	38%
I exercised at least 30 minutes a day	67%	33%
I did a regular medical examination at least once every 2 years	77%	23%
I did not practice habits that are harmful to health	86%	14%
I practiced healthy eating practices to maintain an ideal weight	85%	15%





Psychological Practices	©	
I cultivated hobbies to stay active in retirement	92%	8%
I obtained information about retirement from various sources	83%	17%
I talked to other people about retirement	86%	14%
I discussed retirement with retired people	80%	20%

- Over 60% of government employees subscribed various insurance packages.
- More than 80% of government employees practice healthy habits and maintain positive mindest towards retirement.

SELF-RATED HEALTH STATUS

How would you rate your health status compared to others in your age group?







LIFE SATISFACTION

Are you satisfied with your life now?







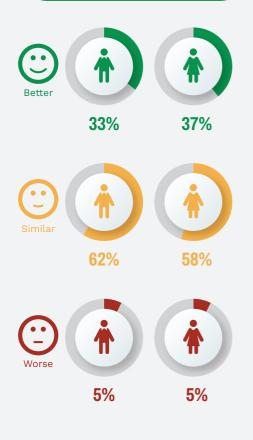


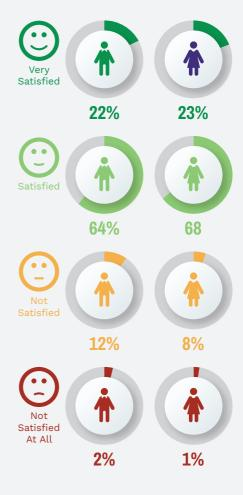
DISTRIBUTION OF SELF-RATED HEALTH STATUS AND PERCEPTION OF LIFE SATISFACTION

BY SEX

Health Status Compared To The Same Age Group

Perception of Life Satisfaction

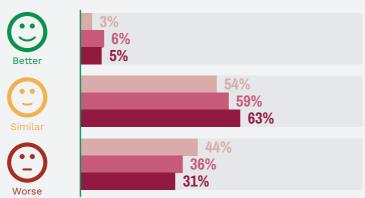




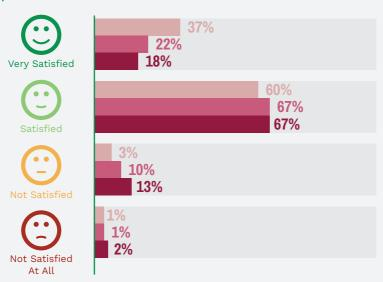
PERCENTAGE OF DISTRIBUTION OF COMPARATIVE SELF-RATED HEALTH AND PERCEPTION OF LIFE SATISFACTION

BY AGE GROUPS

Health Status Compared To The Same Age Group



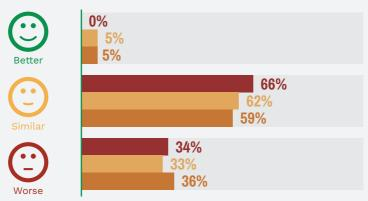
Perception of Life Satisfaction



PERCENTAGE DISTRIBUTION OF SELF-RATED HEALTH AND LIFE SATISFACTION

BY GROUP OF PROFESSIONAL/JOB CATEGORIES

Health Status Compared To The Same Age Group



Perception of Life Satisfaction



Support

Group

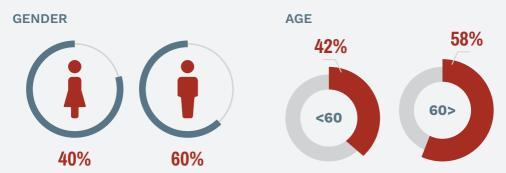


Retirement readiness

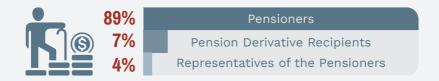
PENSION RECIPIENT

RESPONDENTS

PROFILING



CATEGORY



ESTIMATED MONTHLY PENSION RECEIVED BY PENSIONERS & PENSION DERIVATIVE RECIPIENTS



MEAN AGE OF RESPONDENTS START RECEIVING PENSION PAYMENTS/DERIVATIVE PENSION



RETIREMENT ASPIRATION

MOST PREFERRED INITIATIVES



MOST PREFERRED FACILITIES



MOST PREFERRED SERVICES



From pension recipients' view, automatic enrolment in saving scheme, discount on transportation and online medical assistance are the most preferred initiatives and services.